

# 8.5" x 11" Sticker Sheet Template




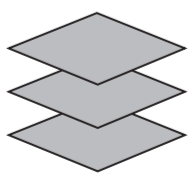
## Sticker Sheet Requirements:

1. Allow at least .25" of space between stickers
2. Stickers cannot be smaller than 1" x 1"
3. Indicate kiss cut lines using a 1 pt. stroke

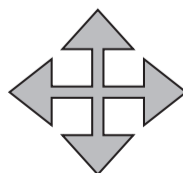
 Safe area - Keep all text inside this border

 Trim - Outer edge of sticker

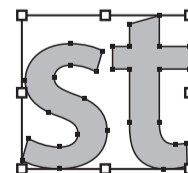
 Bleed - This area will be trimmed off



1. Copy & paste your artwork onto the "Artwork" layer.



2. Center, scale and rotate your artwork to your liking.



3. Outline your text. Click Type > Create Outlines.